UK COOPERATIVE EXTENSION SERVICE UNIVERSITY OF KENTUCKY-COLLEGE OF AGRICULTURE

FORFS 03-04

A Snapshot View of the KY Forest Products Industries

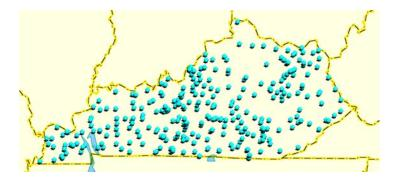
Terry Conners, Extension Specialist for Forest Products, Department of Forestry

Value of Forest Products in KY

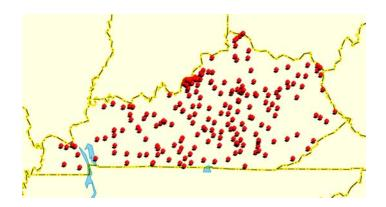
- Three major sectors:
- Wood Products Mfg, NAICS¹ 321
- Furniture and Related Product Mfg,
- NAICS 337
- Paper Mfg, NAICS 322
- **Overall**:²
 - Cost of Materials: \$2.6 billion
 - Value-Added: \$1.9 billion
 - Value of Goods: \$4.5 billion
 - Material cost is ~ only 58% of final value !
- **Manufacturing Jobs**
 - The Forest Products industries account for 1 out of 9 of all manufacturing (value-added) jobs in Kentucky³
 - 4th in employment in Durable Goods Manufacturing sector (Lumber, Wood Products, Furniture & Fixtures)
 - 7th in employment in Nondurable Goods Manufacturing sector (Paper & Allied Products)

Primary Mfg Companies in KY

520 companies in KFIA roster



- **Secondary Mfg Companies**
 - 550 companies in KWPCC roster



Manufacturing Jobs

- Average hourly earnings for secondary manufacturing are about the same as the overall average for all manufacturing workers⁴
- Comparable to wages in the mining industry

Demand for Wood Machinists

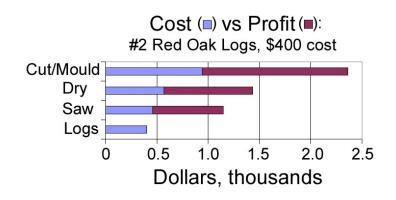
- Wood machinists are among the twenty-five fastest-growing Kentucky occupations requiring extensive post-secondary or employer training.
- 35% increase in employment projected 1996-2006⁵
- Kentucky's needs for precision woodworkers are projected to grow faster than the US average⁶

Occupations and Growth

- Three occupations have growth expectations well above average (15%) from 1996-2006⁶
- Wood Machinists: 36%
- Furniture Finishers: 26%
- Cabinetmakers: 22%

Other Occupations in Demand Requiring Training

- Other precision woodworkers and woodworking machine operators
- Lumber graders
- Dry kiln operators
- Head sawyers
- Sawyers and Saw tenders
- Value-Added Example



¹NAICS = North American Industry Classification System, pronounced "Nakes"

²Data from U.S. Census Bureau, 1997 Economic Census, Kentucky Manufacturing

³Kentucky Department for Employment Services

⁴Kentucky Bureau of Labor Statistics

⁵Kentucky Occupational Outlook to 2006, Dept. for Employment Services statistics

⁶Kentucky Occupational Outlook to 2006, Dept. for Employment Services projection

(T. Conners 2/03)

Educational programs of the Kentucky Cooperative Extension Service serve all people regardless of race, color, age, sex, religion, disability, or national origin.